

MINIVAR 150W



MINIVAR



DIMENSIONS: 155 x 96 x 43mm

Dimmable ballast

It works with high pressure sodium vapor lamps, obtaining savings of over 60% compared to the traditional system during the nighttime operating range.

Using the side dip-switches it is possible to set the saving levels, the intervention times, the maximum brightness restoration when the city traffic resumes.

The power supply line must be controlled by a twilight sensor or an astronomical clock.

The module is able to manage the season changes and the solar - legal time.

To program it, follow the instructions using the diagrams on the following page.

Before connecting the module to the network, program it using the dip-switches

DP2

Last hour

DP1

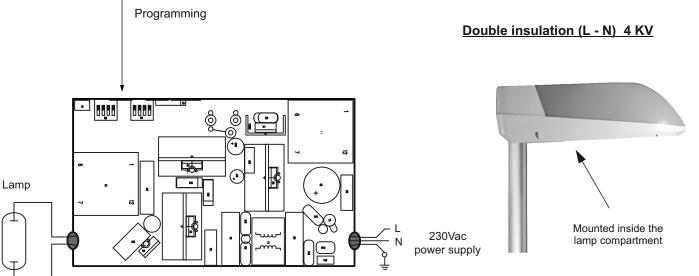
Reduction time

DP3 Power reduction %

The module must be connected with no voltage, otherwise DSSTech srl declines all responsibility.













E-mail: info@dsstech.it

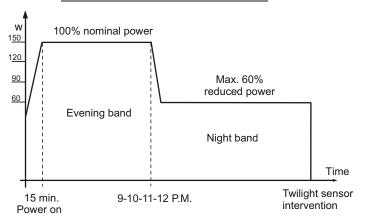
WEB site: www.dsstechautomation.com P.I., C.F., N. Reg. Imprese IT04118980244 Capitale sociale: 10.000,00 Euro i.v.



MINIVAR 150W

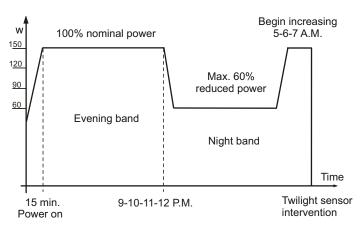


REDUCTION TIME SCHEDULING



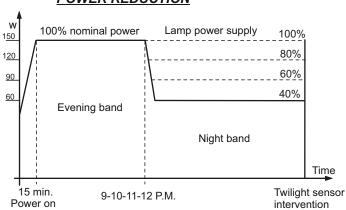
DIP 1	PROGRAM	REDUCTION TIME	
1 2 ON	1 2 OFF OFF	9 P.M.	
1 2	1 2 OFF ON	10 P.M.	
1 2 ON	1 2 ON OFF	11 P.M.	
1 2 ON	1 2 ON ON	12 P.M.	

LAST HOUR SETTING



DIP 2	PROGRAM	BEGIN TIME	
3 4 ON	3 4 OFF OFF	No variation	
3 4 ON	3 4 OFF ON	5 A.M.	
3 4 ON	3 4 ON OFF	6 A.M.	
3 4 ON	3 4 ON ON	7 A.M.	

POWER REDUCTION



DIP 3	PROGRAM		LAMP POWER	ENERGY SAVING
1 2 on	1 OFF	2 OFF	60W	60% 70% compared to traditional
1 2 ON	1 OFF	2 ON	90W	40% 50% compared to traditional
1 2 ON	1 ON	2 OFF	120W	20% 30% compared to traditional
1 2 on	1 ON	2 ON	150W	0% 15% compared to traditional







E-mail: info@dsstech.it

WEB site: www.dsstechautomation.com P.I., C.F., N. Reg. Imprese IT04118980244 Capitale sociale: 10.000,00 Euro i.v.